

# **GEBCO Digital Atlas Manager's report**

Pauline Weatherall, GEBCO Digital Atlas Manager British Oceanographic Data Centre (BODC)

Joint IHO/IOC Guiding Committee for GEBCO, Monaco, October 2012







### **GDA Manager's report**

- Grid updating work
  - Summary of the planned next release(s) of the GEBCO grid

#### **GDA Manager's report**

- Grid updating work
  - Summary of the planned next release(s) of the GEBCO grid
- Statistics on access to GEBCO's data sets, products and web site

#### **GDA Manager's report**

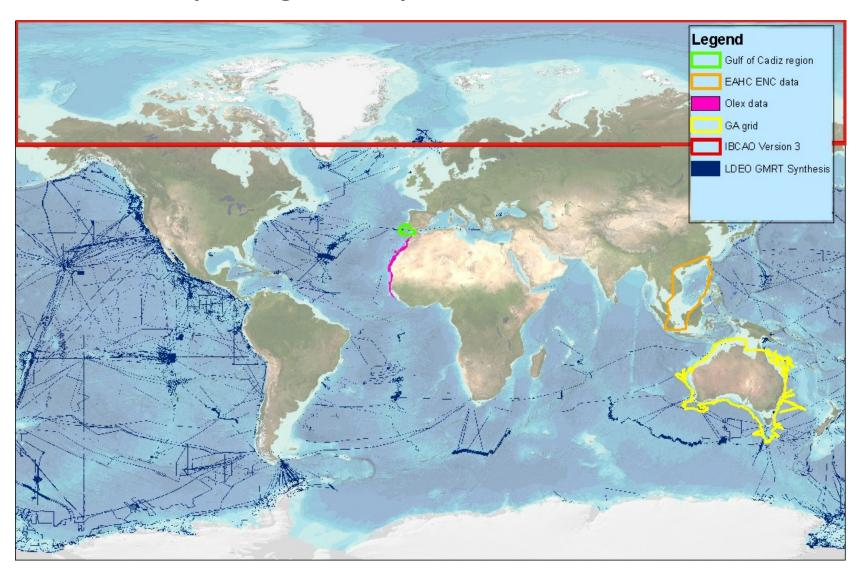
- Grid updating work
  - Summary of the planned next release(s) of the GEBCO grid
- Statistics on access to GEBCO's data sets, products and web site
- Request by the IOC for GEBCO to use a newly-supplied IOC logo on its documents, web site etc

It is aimed to release a new version of the GEBCO\_08 Grid before the end of 2012.

It is aimed to release a new version of the GEBCO\_08 Grid before the end of 2012.

This version will use the existing GEBCO 'base' grid (SRTM30\_plus version 5) with new and existing regional compilations and surveys included on top.

# **Grid updating work – planned for 2012 release**



A further 'significant' release of the GEBCO grid is planned for publication in the summer of 2013

A further 'significant' release of the GEBCO grid is planned for publication in the summer of 2013

It is aimed that this release will include the following updates:

- International Bathymetric Chart of the Southern Ocean (IBCSO)
- Preliminary grid for the Baltic Sea region from the Baltic Sea Hydrographic Commission (BSHC)
- Bathymetry for European waters from the European Marine Observation and Data Network (EMODnet)

Possible additional compilations from:

- Mediterranean Sea through IBCM and contributions identified by John Hall
- GEBCO Indian Ocean Regional Mapping Group

GEBCO\_08 Grid

From the data set's release in 29 January 2009 to 13<sup>th</sup> September 2012

• Total number of downloads: 18,994

Since last year's meetings, October 2011

**GEBCO\_08** Grid

Since last year's meetings, October 2011

GEBCO\_08 Grid

• Total number of downloads = 6,326

Since last year's meetings, October 2011

GEBCO\_08 Grid

• Total number of downloads = 6,326

GEBCO\_08 SID

• Total number of downloads = 1,735

Since last year's meetings, October 2011

GEBCO\_08 Grid

Total number of downloads = 6,326

GEBCO\_08 SID

• Total number of downloads = 1,735

#### **GEBCO One Minute Grid**

Total number of downloads = 2,407

#### Since 01 October 2011

• 84 copies of the GDA have been distributed.

#### Since 01 October 2011

- 84 copies of the GDA have been distributed. This includes:
  - 29 copies sold and 55 complimentary copies

#### Since 01 October 2011

- 84 copies of the GDA have been distributed. This includes:
  - 29 copies sold and 55 complimentary copies
  - 53 complimentary copies have been given to participants on training programmes

#### Since 01 October 2011

- 84 copies of the GDA have been distributed. This includes:
  - 29 copies sold and 55 complimentary copies
  - 53 complimentary copies have been given to participants on training programmes

• Since its release in 2003, 1,586 copies of the GDA have been distributed

Royalties contributed to GEBCO from the sale of the GDA for 2011 = £3,174

Royalties contributed to GEBCO from the sale of the GDA for 2011 = £3,174

This makes a total of £77, 626 since the re-release of the GDA in 2003

Royalties contributed to GEBCO from the sale of the GDA for 2011 = £3,174

This makes a total of £77, 626 since the re-release of the GDA in 2003

Royalties contributed to GEBCO for the sale of the GDA per year:

Year	Amount
2003	£10,222
2004	£9,053
2005	£8,474
2006	£12,433
2007	£8,754
2008	£8,216
2009	£11,580
2010	£5,720
2011	£3,174

GEBCO's web site was re-launched in July 2008

GEBCO's web site was re-launched in July 2008

Since then there have been over 800,000 web pages viewed on the site

GEBCO's web site was re-launched in July 2008

Since then there have been over 800,000 web pages viewed on the site

Visits to GEBCO's web site

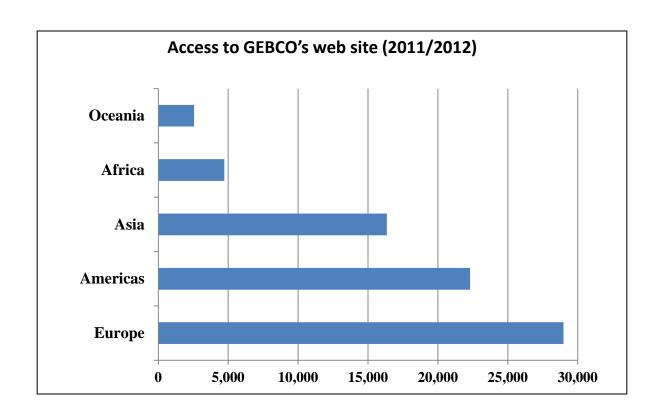
Year	Visits	No. of Pages viewed
2011/2012	75,600	224,600
2010/2011	71,700	213,000
2009/2010	67,900	181,700
2008/2009	51,600	167,000

### 10 ten most popular pages visited

Page title and URL	Page views	Average time on page (minutes)
Gridded bathymetry data www.gebco.net/ data_and_products/gridded_bathymetry_data/index.html	37,202	01:39
GEBCO home page www.gebco.net/index.html	36,067	01:02
GEBCO world map www.gebco.net/data_and_products/gebco_world_map/index.html	29,279	01:06
GEBCO Digital Atlas www.gebco.net/data_and_products/gebco_digital_atlas/index.html	12,090	00:56
GEBCO's data and products www.gebco.net/data_and_products/index.html	8,527	00:21
External link to grid data download page www.bodc.ac.uk/data/online_delivery/gebco/index.html	8,115	06:49
Contacts information www.gebco.net/as/indebout_us/contact_ux.html	5,836	03:12
GEBCO grid display software www.gebco.net/data_and_products/grid_display_software/index.html	5,732	01:19
General interest www.gebco.net/general_interest/index.html	5,513	00:30
Undersea feature names www.gebco.net/data_and_products/undersea_feature_names/index.html	5,251	01:22

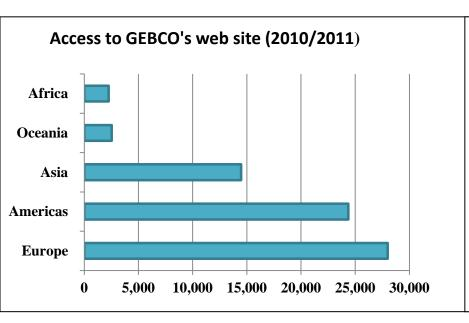
#### 'Who' is accessing GEBCO's web site

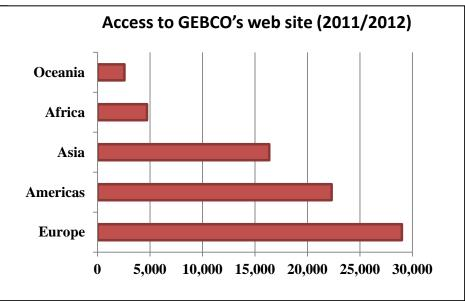
the numbers per continent of IP addresses accessing GEBCO's web site.



#### 'Who' is accessing GEBCO's web site

the numbers per continent of IP addresses accessing GEBCO's web site.





### **Top 10 visits by individual countries**

Country/Territory	Visits	Pages/visit	Average time on site (minutes)
United States	14,644	2.91	02:30
United Kingdom	7,885	2.61	02:14
Germany	3,618	3.67	02:57
France	3,075	3.60	03:07
India	2,880	2.42	02:16
Canada	2,395	3.06	02:19
Russia	2,269	2.94	03:09
Japan	2,076	3.27	02:58
Spain	1,993	3.69	03:18
Italy	1,770	3.77	03:16

### **Top 20 visits by individual countries**

Country/Territory	Visits	Pages/visit	Average time on site
			(minutes)
United States	14,644	2.91	02:30
United Kingdom	7,885	2.61	02:14
Germany	3,618	3.67	02:57
France	3,075	3.60	03:07
India	2,880	2.42	02:16
Canada	2,395	3.06	02:19
Russia	2,269	2.94	03:09
Japan	2,076	3.27	02:58
Spain	1,993	3.69	03:18
Italy	1,770	3.77	03:16
Australia	1,751	3.14	03:21
China	1,673	3.01	04:01
Indonesia	1,638	3.24	04:27
Brazil	1,248	3.29	03:42
Netherlands	984	3.17	03:01
Mexico	971	3.57	04:06
South Korea	938	3.91	05:18
Norway	872	3.74	03:47
Nigeria	846	1.65	01:51
Philippines	843	2.25	02:17

#### **IOC** logo

The IOC have requested that GEBCO uses the IOC logo in the form displayed below:



United Nations
Educational, Scientific and
Cultural Organization

Organisation des Nations Unies pour l'éducation, la science et la culture



- Intergovernmental
- Oceanographic
- Commission
- Commission
- océanographique
- intergouvernementale

•

#### **IOC** logo

Example of displaying the logo on GEBCO's web site



